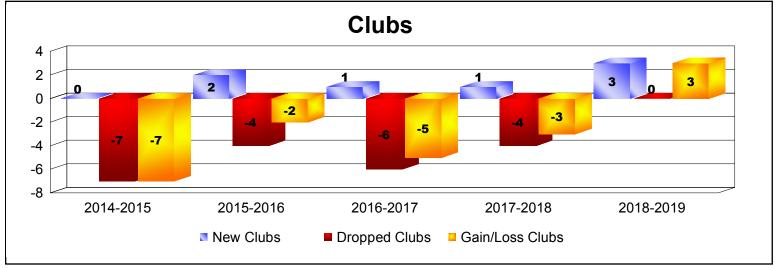
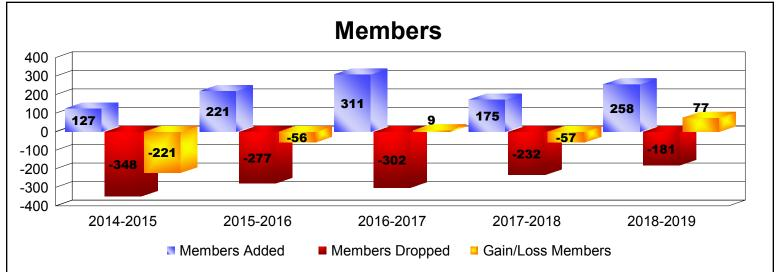
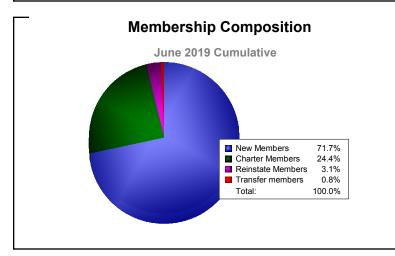
District LB 2

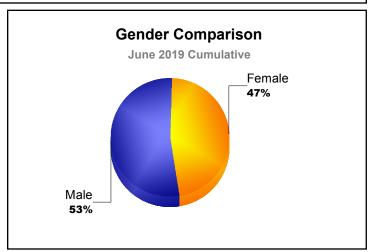
As of June 2019 Cumulative

| Year | New Clubs | Dropped Clubs | Gain/ Loss Clubs | New Members | Charter Members | Reinstate Members | Transfer Members | Total Member Added | Total Members Dropped | Gain/ Loss Members |
|-----------|--------------|------------------|------------------------|----------------|--------------------|----------------------|---------------------|--------------------------|-----------------------------|--------------------------|
| 2014-2015 | 0 | -7 | -7 | 98 | 15 | 12 | 2 | 127 | -348 | -221 |
| 2015-2016 | 2 | -4 | -2 | 127 | 65 | 27 | 2 | 221 | -277 | -56 |
| 2016-2017 | 1 | -6 | -5 | 242 | 48 | 11 | 10 | 311 | -302 | 9 |
| 2017-2018 | 1 | -4 | -3 | 147 | 22 | 6 | 0 | 175 | -232 | -57 |
| 2018-2019 | 3 | 0 | 3 | 185 | 63 | 8 | 2 | 258 | -181 | 77 |
| Average | 1 | -4 | -3 | 160 | 43 | 13 | 3 | 218 | -268 | -50 |









MBR0065 Page 1 of 1 10/3/2019 3:07:40PM